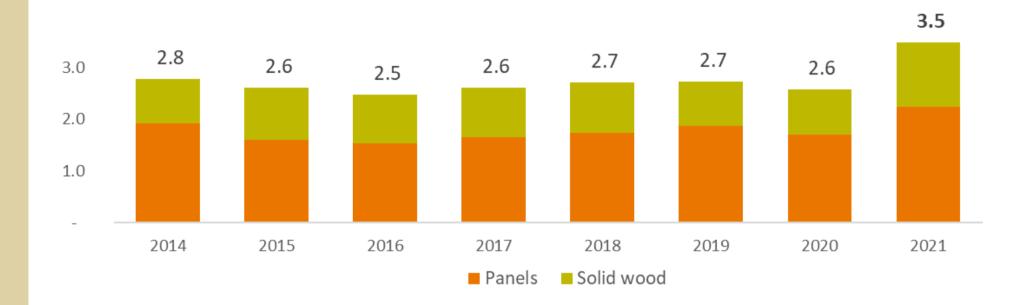
### WOOD PRODUCTS BUSINESS

## Revenues MUS\$3,498

Does not include energy sales
As of December 2021 LTM

### Sales evolution

US\$ billion



### **Subdivisions**

**PANELS** 









**SOLID WOOD** 





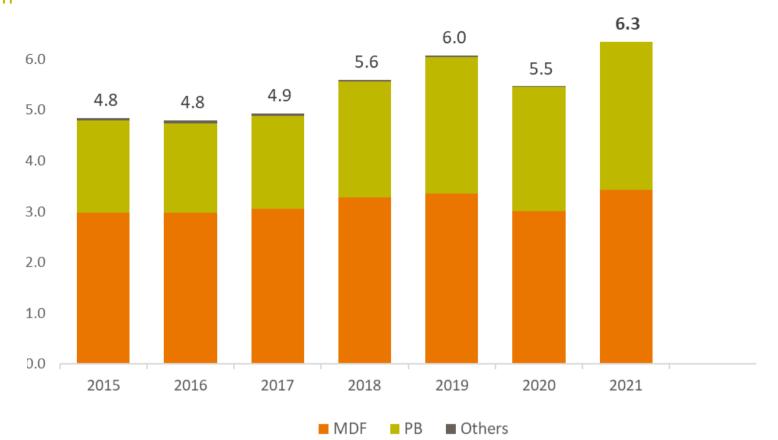
### WOOD PRODUCTS BUSINESS: PANELS

# Panels Sales MUS\$2,234

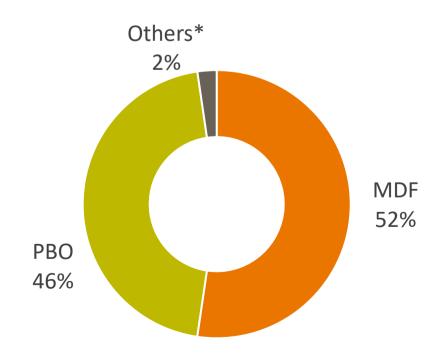
Does not include energy sales
As of December 2021 LTM

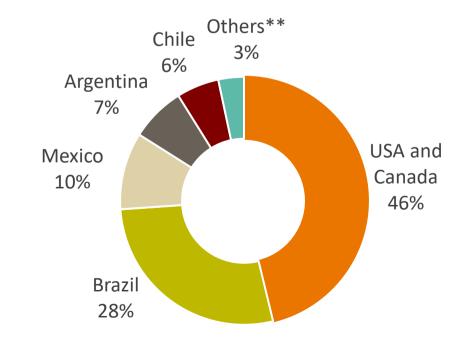
### **Production**

### million m<sup>3</sup>



Sales volume: 6.2 million m<sup>3</sup>





As of December 2021 LTM

Does not include Sonae Arauco volumes

\*OSB, HB, Retail and Composite panels

\*\* EMEA, Asia, Oceania and Rest of Latam







### WOOD PRODUCTS BUSINESS: **SOLID WOOD**

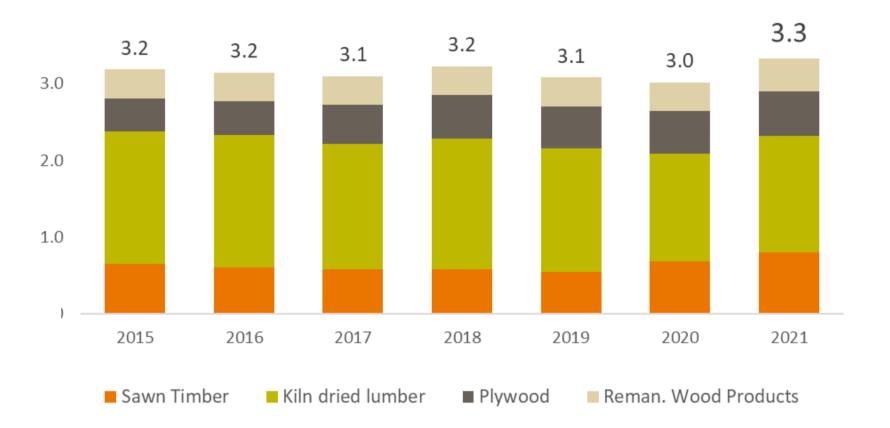
### Solid Wood Sales

MUS\$1,263

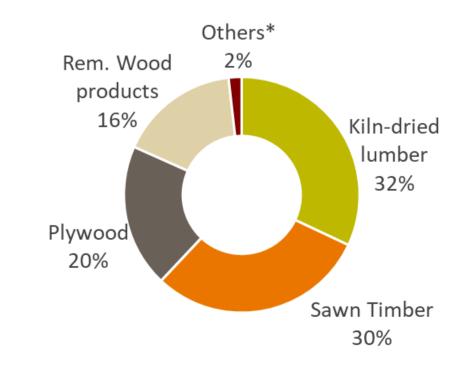
Does not include energy sales
As of December 2021 LTM

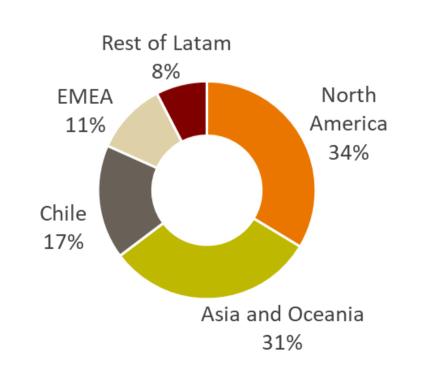
### **Production**

### million m<sup>3</sup>



Sales volume: 2.9 million m<sup>3</sup>





As of December 2021 LTM

Does not include Sonae Arauco volumes

\* Pallets





### **ENERGY** COMPLEMENTARY OPERATIONS

### Revenues MUS\$87

As of December 2021 LTM

### **Highlights**

Arauco generates renewable energy from forestry biomass and uses it in the production processes.

In Chile, Argentina and Uruguay, we are self-sufficient in net electricity consumption and we sell the surplus to the local grid.

5 cogeneration plants in Chile and 1 plant in Uruguay are registered under the Kyoto Protocol Clean Development Mechanism (CDM).

We expect MAPA will generate an additional surplus of 142MW available for the national grid.

